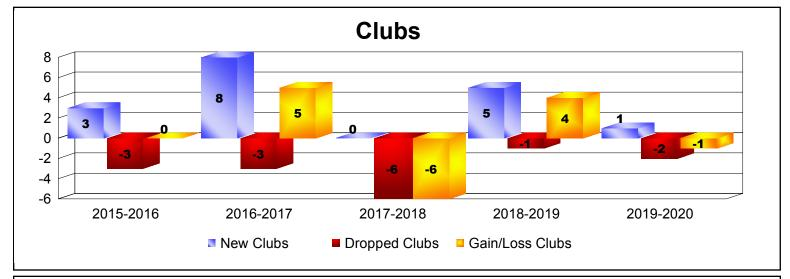
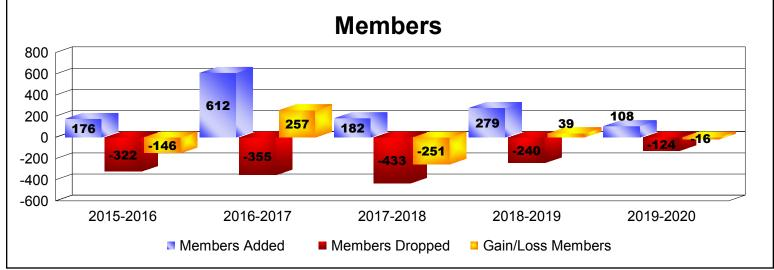
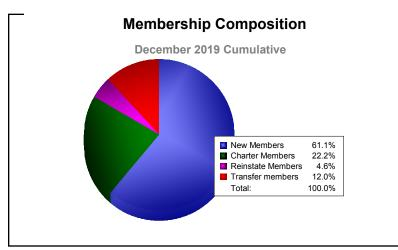
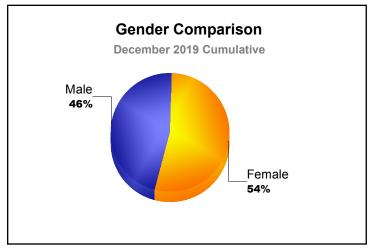
District H 3 As of December 2019 Cumulative

Year	New Clubs	Dropped Clubs	Gain/ Loss Clubs	New Members	Charter Members	Reinstate Members	Transfer Members	Total Member Added	Total Members Dropped	Gain/ Loss Members
2015-2016	3	-3	0	99	68	8	1	176	-322	-146
2016-2017	8	-3	5	425	176	7	4	612	-355	257
2017-2018	0	-6	-6	150	7	12	13	182	-433	-251
2018-2019	5	-1	4	113	138	13	15	279	-240	39
2019-2020	1	-2	-1	66	24	5	13	108	-124	-16
Average	3	-3	0	171	83	9	9	271	-295	-23









MBR0065 Page 1 of 1 1/6/2020 4:32:03AM